

Southwest IDEAS Conference Dallas

November 16, 2023

Safe Harbor Statement

The Company's consolidated operating results are affected by a wide variety of factors that could materially and adversely affect revenues and profitability, including the risk factors described in Item 1A of our 2022 Annual Report on Form 10-K. As a result of these and other factors, the Company may experience material fluctuations in future operating results on a quarterly or annual basis, which could materially and adversely affect its business, consolidated financial condition, operating results, and common stock prices. Furthermore, this document and other documents filed by the Company with the Securities and Exchange Commission ("SEC") contain certain forward-looking statements under the Private Securities Litigation Reform Act of 1995 ("Forward-Looking Statements") with respect to the business of the Company. Forward-Looking Statements are necessarily subject to risks and uncertainties, many of which are outside our control, that could cause actual results to differ materially from these statements.

Forward-Looking Statements can be identified by such words as "anticipates," "believes," "plan," "assumes," "could," "should," "estimates," "expects," "intends," "potential," "seek," "predict," "may," "will" and similar references to future periods. All statements other than statements of historical facts included in this report regarding our strategies, prospects, financial conditions, operations, costs, plans and objectives are Forward-Looking Statements. These Forward-Looking Statements are subject to certain risks and uncertainties, including those detailed in Item 1A of our 2022 Annual Report on Form 10-K, which could cause actual results to differ materially from these Forward-Looking Statements. The Company undertakes no obligation to publicly release the results of any revisions to these Forward-Looking Statements which may be necessary to reflect events or circumstances after the date hereof or to reflect the occurrence of unanticipated events. Any Forward-Looking Statement made by the Company is based only on information currently available to us and speaks only as of the date on which it is made.



Company Overview

Established

1949

Headquarters
West Orange, New Jersey

NASDAQ
BELFA/BELFB

Annual Sales \$669M*

* Trailing 12-months ended September 30, 2023



Bel at a Glance

Powering, protecting and connecting electronic circuits since 1949

Connectivity Solutions Power Solutions & Protection Magnetic Solutions (49% of Net Sales) (32% of Net Sales) (19% of Net Sales) 32.5%* 16.7%* \$669M* **Gross Margin** Sales **Adj EBITDA Margin** ■ Distribution **D¢LL**EMC 11/11/11 **OEM** North America CISCO. ■ Network & Cloud JOHN DEERE **ALSTOM** APAC 17% Industrial/EV **PHILIPS** ■ Europe ORACLE" Carrier Military & C United Technologies Aerospace




* Trailing 12-months ended September 30, 2023

Tailwinds from Key Sector Fundamentals













Positive end market trends position Bel for long-term success

On Our Journey of Change with More to Come...

2021

Farouq Tuweiq

Joins as Bel's first CFO February 2021

Pricing Strategy
Round 1 – Broad Based
March 2021

Facility Closure

Maidstone, UK May 2021

ERP Implementation

5-year project completed July 2021

Jackie Brito

New addition to Bel's Board October 2021 2022

Pricing Strategy Round 2 - Targeted March 2022

Sabine Muehlberger

New European Sales Director April 2022

Executive Offsite Round 1 – Margin Focused

May 2022

Ping Gencianeo

New Global ESG Director October 2022

Suzanne Kozlovsky

New Global Head of People November 2022

4 Facility Consolidations

Started: Q4-22 Est Cost Savings: \$5M 2023

Kenneth Lai

VP Asia Operations January 2023

Joe Berry

VP Magnetic Solutions January 2023

Lynn Hutkin

VP Financial Reporting & IR January 2023

ESG Structure

with Board-level Oversight February 2023

Executive Offsite

Round 2 – Growth Focused
June 2023

Non-Core Divestiture

Czech Republic June 2023 Strengthening our bench

Business/operational initiatives

Strategy-focused activities

Leading us toward our goal of...

- Simplifying the way we do business
- Streamlining our overhead structure
- Optimizing our operational footprint
- Being a better corporate citizen
- Minimizing our impact on the environment
- Investing in our global communities



Multi-Pronged Strategy for Sustained Growth

Quality & Expansion of Revenue

- Double down on high-growth and emerging markets
- Focus on quality relationships with the right customers
- Play for favorable positioning on product designs
- Sharpen pricing strategies and practices

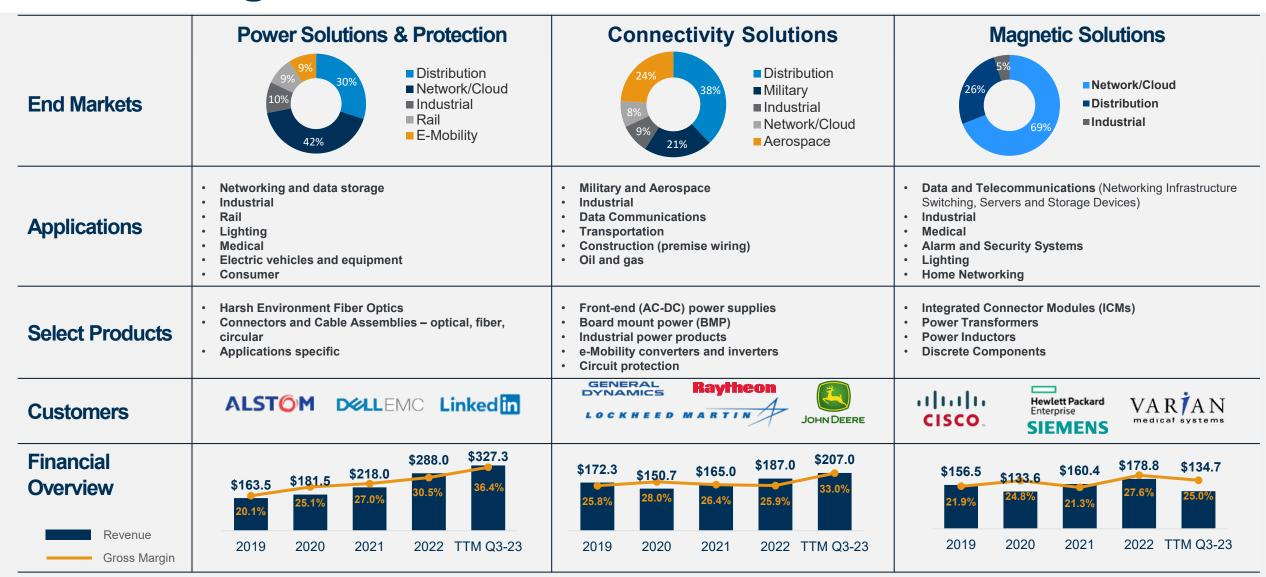
Optimization & Simplification

- People and Culture as a Differentiator
- Operational and Process Improvement
- De-emphasizing some revenue/products

Bel is strategically positioned to capture secular tailwinds over the coming years

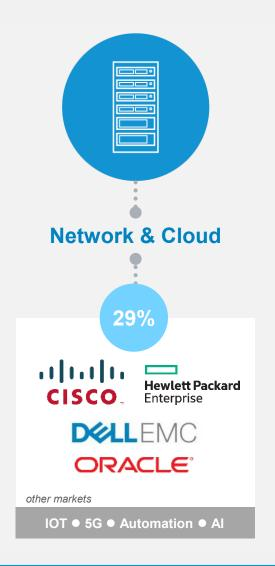


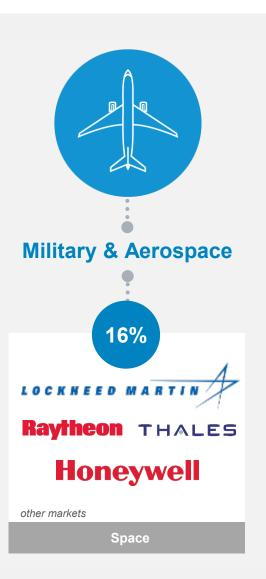
Bel's Segment Overview

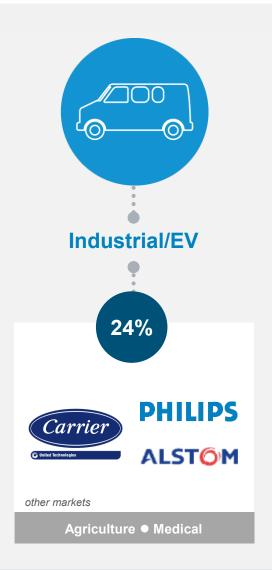


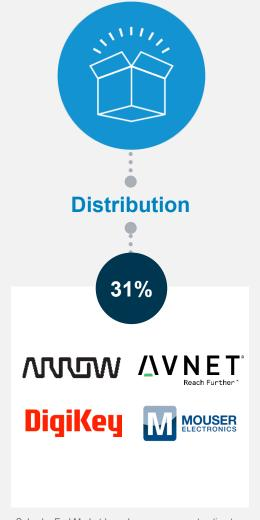


Diverse End Markets





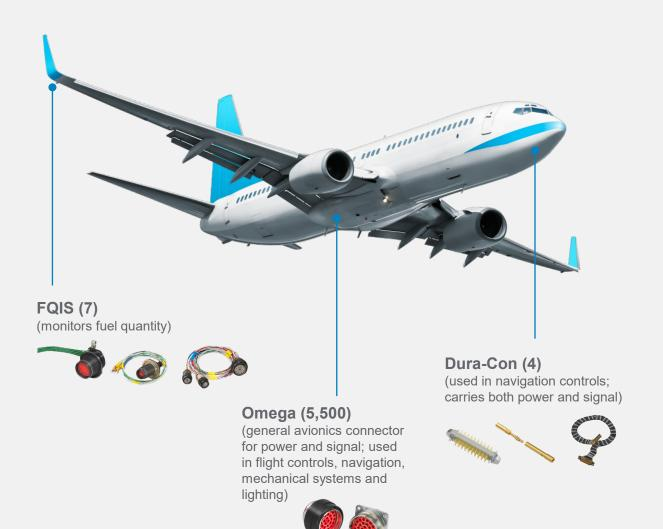





Sales by End Market based on management estimates



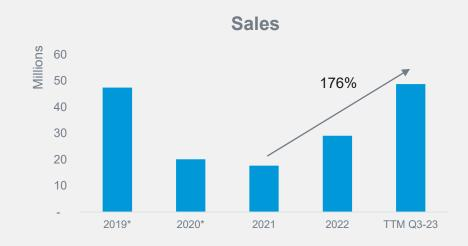
Growth Driver: Aerospace





End Users

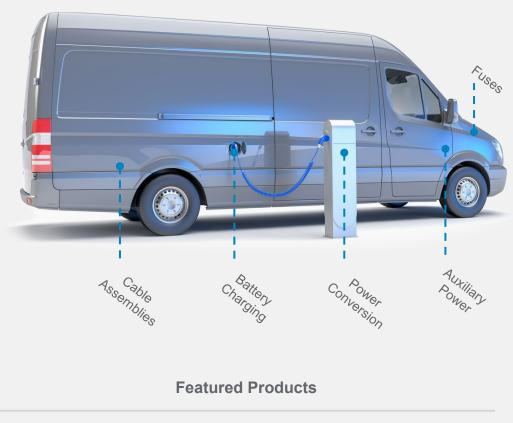
- Aircraft Manufacturers
- Wire Harness Manufacturers
- Sub System Manufacturers
- Direct Airlines and MRO providers



*proforma to include rms sales (acquired in Jan 2021)



Growth Driver: eMobility









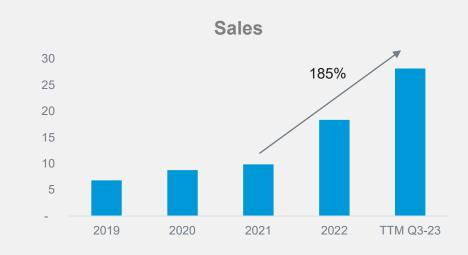






End Uses

- Construction vehicles
- Ground support equipment
- OEM bus & truck
- Mining
- Specialty vehicles

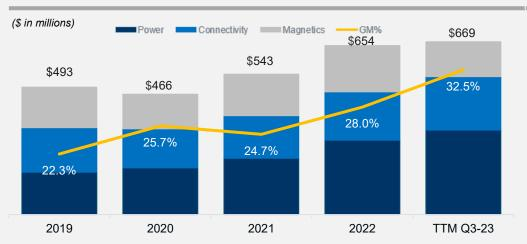


11

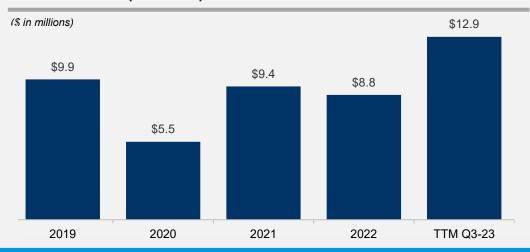


Historical Financial Performance

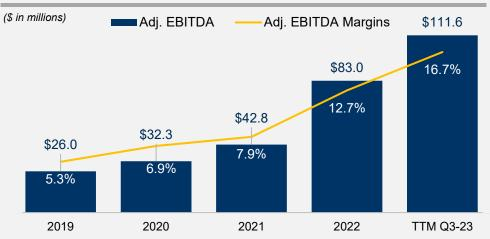
Historical Revenue / GM%



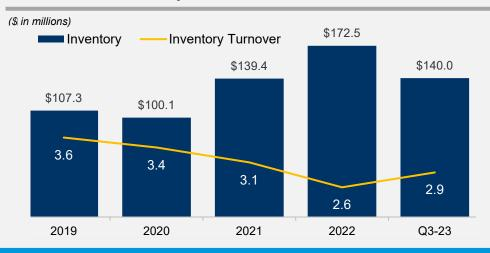
Historical Capital Expenditures



Historical Adjusted EBITDA



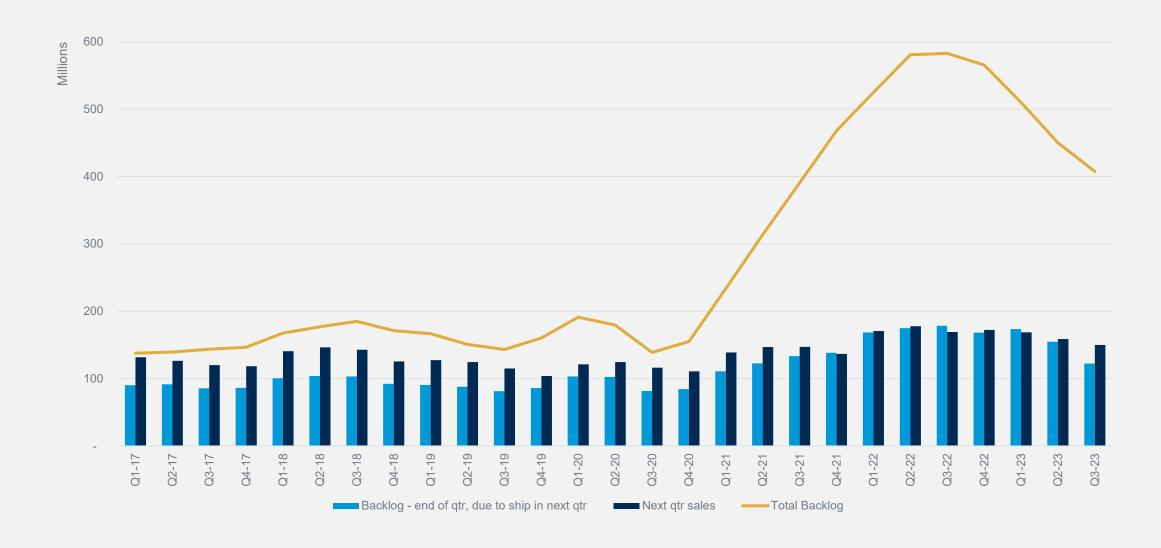
Historical Inventory Levels



12



Backlog vs. Quarterly Sales





Share Information

Key Statistics (as of 11/3/23)

Shares outstanding Market cap Enterprise value **EV/EBITDA** 12.8M \$665M \$625M 5.6x



BELFB: 252% increase in stock price trailing 2-years 11/3/23 vs 15% decrease in full Nasdaq

NDQ: BELFA voting

Stock price \$51.50

Outstanding shares 2,142,000

Quarterly dividends \$0.06 / share

24% held by insiders

NDQ: BELFB non-voting

Stock price \$52.20

Outstanding shares 10,631,000

Quarterly dividends **\$0.07** / share

3% held by insiders



Appendix

Balance Sheet Highlights

\$ in millions	September 2023	December 2022
Cash	\$100	\$70
Debt	60 [*]	95
Equity	321	262
Working Capital	245	245
Current Ratio	3.1 to 1	2.8 to 1
Inventory Turns (excl R&D)	2.9x	2.6x
DSO	55 days	58 days
Leverage Ratio	0.06x	0.90x

^{*} The Company's debt balance is now 100% covered under an interest rate swap agreement, with a fixed interest rate of 2.5% through 2026



Global Presence

NORTH AMERICA

7 Manufacturing Sites

8 Sales Offices

9 Research & Design Centers

68% of Sales¹

EUROPE

4 Manufacturing Sites

4 Sales Offices

5 Research & Design Centers

17% of Sales¹

APAC

6 Manufacturing Sites

4 Sales Offices

4 Research & Design Centers

15% of Sales¹


¹Global sales breakout based on management estimates


17



Product Overview













Lean Management Team

